# **Motion & Drives**

## Dynamic & powerful motion solutions



Motion controllers

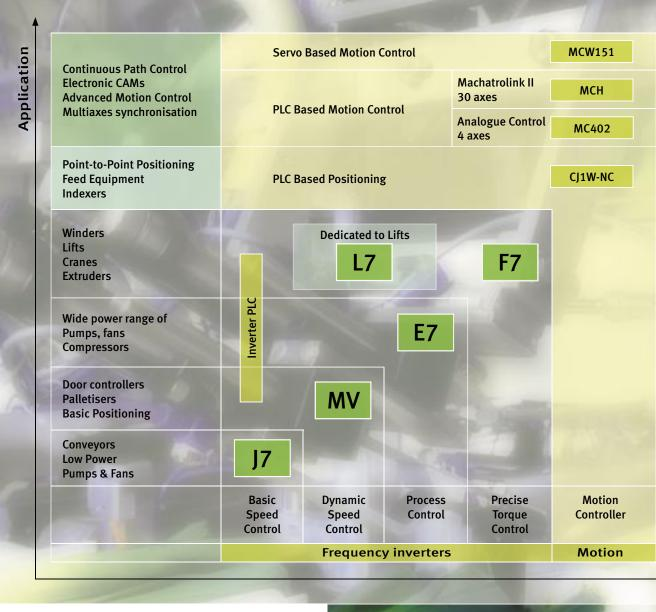
Servo systems

**Frequency Inverters** 

Advanced Industrial Automation -







Advanced Industrial Automation

# MOTION & DRIVES: SCALABLE, FLEXIBLE, EASY AND ABOVE ALL, RELIABLE


# Motion controllers: Machine flexibility & scalability made easy

Omron's range of motion controllers offer the programming simplicity without compromising on system performance. Functions like axes interpolation, masterslave, e-cam and now multi- axes synchronisation over a digital servo-link are readily available.

Hence demanding applications like high speed packaging, precision electronic assembly, wood-profiling machinery, plastic injection moulding, etc. are all easily performed. Omron's range of motion controllers offer a choice of being PLC or servo based. Hence offering you optimum machine flexibility and scalability.

### Servodrives: Unequalled reliability

Omron Yaskawa's range of servodrives are unique in offering the highest dynamic performance in the most compact size. Add to that an unparalleled reliability and you begin to understand why our range of servo's enjoy the largest installed base word-wide. The SmartStep series is aimed at stepper motor applications, whilst the Sigma-II series is a dynamic servo range made for high precision positioning and higher duty operation. The Sigma-II series includes rotary motors from 30W to 55kW and linear motors up to 10,000 N. The servo amplifiers are available as standard with analogue and pulse inputs, and options allow fieldbus connectivity including Mechatrolink.



### Frequency inverters: Setting higher standards

Building on Yaskawa's world leading innovative design principles, the latest impressive range of inverter drives boasts everything from the micro J7, to the rugged mini V7, up to the full flux vector drive F7.

The power range is from fractional horsepower right through to 300kW. The latest releases also include market specific inverters like the E7 for HVAC applications and the L7 for the lift market. Needless to say, a host of option units are available to provide comprehensive connectivity to popular fieldbuses such as DeviceNet, Profibus and CAN.

| 4  | <ul> <li>Motion Controllers</li> <li>CS1W-MCH - Multi-axes Motion Control goes "all digital"</li> </ul> |
|----|---|
| 6  | Motion Controllers MCs - Advanced Motion Intuitively  |
| 8  | <ul> <li>Motion Controllers</li> <li>CJ1-NCs - Point-to-point positioning in nano size</li> </ul>       |
| 10 | ► Servo Systems<br>Sigma-II Series - Servo Drives designed with zero compromise                         |
| 12 | ► Servo Systems SmartStep - Servo capability with stepper simplicity                                    |
| 14 | <ul> <li>Servo Systems</li> <li>XtraDrive - Built in intelligence via open fieldbus</li> </ul>          |
| 16 | ► Servo Systems Sigma Linear Motors - Making the difference   |
| 18 | <ul> <li>Frequency Inverters</li> <li>J7 - Small, simple and smart</li> </ul>                           |
| 20 | <ul> <li>Frequency Inverters</li> <li>MV - Sensorless flux vector in a pocked sized inverter</li> </ul> |
| 22 | <ul> <li>Frequency Inverters</li> <li>E7 - Designed for pumps and fans</li> </ul>                       |
| 24 | <ul> <li>Frequency Inverters</li> <li>F7 - A new generation of flux vector drives</li> </ul>            |
| 26 | ► Frequency Inverters   |

### **MULTI-AXES MOTION CONTROL GOES "ALL DIGITAL"**

CS1-MCH • Up to 30 axes positioning via Mechatrolink motion bus

The CS1-MCH fulfils the ultimate need in advanced motion control. It combines the accuracy, simplicity and functionality of a true multi-axes unit and the full transparency down to the motor that a digital servo-link should provide.

The MCH allows full synchronisation of up to 30 axes over the field proven Mechatrolink bus, greatly simplifying system wiring, improving noise immunity and significantly reducing the chance of wiring errors. The network cycle time of the Mechatrolink-II is as low as 500µs in a typical multi-axes configuration. The functionality also includes comprehensive features such as master-follower, e-cam, linear and circular interpolation as well as print registration. All are programmable via a motion BASIC language.

The MCH is the ideal motion controller for high speed packaging, electronic assembly, continuous path profiling and many other applications.




- PLC-based motion controller
- Complete digital control of drives via Mechatrolink II
- Controls a total of 30+2 axes
- Simplified wiring saves cost and design time
- Real multi-tasking and parallel programming
- Simple to develop and modify using BASIC
- Access to the complete system from one point
- Linear and circular interpolation
- Electronic axes synchronisation
- Electronic CAM profiles
- One hardware registration per axis
- Dedicated inputs / outputs on the controller
- All features of the Sigma-II Series Servo Drives are available



Mechatrolink is a digital servo bus that provides the user with a system that reduces system wiring complexity and hence saves valuable time during installation and commissioning.

### **ADVANCED MOTION... INTUITIVELY**





R88A-MCW151 • Servo-based motion controller

C200HW-MC402 • PLC-based motion controller

Both the PLC-based MC402 and the Servobased MCW151 motion controllers are multitasking and programmable with the same user friendly Motion Perfect Windows programming tool, which also provides very helpful debugging. The BASIC type programming language has a complete command set, allowing applications such as flying shears, rotating knives or any synchronisation and Electronic CAM to be easily programmed.

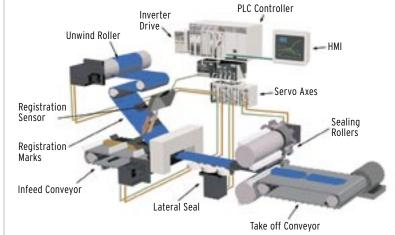
The MCW151 is an advanced motion controller option unit for the Sigma II Series drives. It connects directly to the servo drive, acquiring complete access to all driver parameters and functions. It provides network connectivity, and an additional encoder input/output allows the Sigma II Series servo system to be synchronised with any process. An integrated HostLink protocol allows easy connection of peripheral devices such as PLCs and NT terminals. An additional variant with a DeviceNet interface is also available.

The MC402 is a PLC-based advanced motion controller. It controls 4 axes and up to 16 modules can be installed in the same PLC. The module controls the position, speed or torque of the servo drive via an analogue output, and its PLC-based condition opens the controller to the whole system.



Features CS1W-MC402

- Sigma II Series servo based Advanced Motion Controller
- Connects directly to the Sigma II Series, providing access to all driver parameters
- Controls 1 real axis, 1 virtual axis and a configurable third axis
- Provides an additional encoder Input/ Output to the servo drive
- Provides 2 additional hardware registration inputs
- Network Connectivity via HostLink or DeviceNet



T

Multi-task BASIC motion control language

Flow wrap machine

of the system.

The flow wrapper machine

requires various servo axes

working in synchronisation.

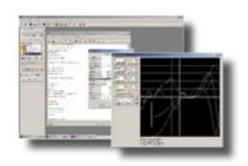
The PLC-based MC402 is the ideal

solution. It provides a centralised

motion control while seamlessly

integrating with different parts

- Programmed using Windows-based Motion Perfect software with debugging, monitor and oscilloscope functions
- Speed and torque control
- Dedicated inputs/outputs on the controller
- Linear and circular interpolation
- Electronic axes synchronisation
- Electronic CAM profiles
- PLC based Advanced Motion Controller
- Analogue output control of the servo drives
- Controls 4 real axes and 4 virtual axes
- 4 hardware registration inputs



 A single MOVE-LINK instruction in the MCW151 ensures perfect synchronisation between the film wrapper and the feeder conveyor.



**Motion Perfect software** 

software for programming

Programming is done in

a BASIC type language.

Motion Perfect provides

Friendly and powerful

and debugging.

versatile test and

monitoring functions

including a 4-channel software oscilloscope

to display the selected

signals.

### **POINT-TO-POINT POSITIONING IN NANO SIZE**



For Point-to-Point (PTP) applications the CJ1W-NC range combined with the CJ1 PLC offers the best performance/size ratio on the market. There are 3 models with 1, 2 or 4 axes capability, with the ability to handle up to 100 positions and a pulse rate of 500kbps.

The motion commands can be set directly from the PLC ladder program making it simple and easy to use. The NC units are ideal for all PTP applications such as pick & place, gantry robots, electronic assembly, labelling stations, etc.

- PLC based Positioning Controller
- Pulse Train Output (1pps to 500kpps)
- Available units for 1, 2 and 4 axes
- Dedicated inputs / outputs on the unit
- Positioning can be done by direct Ladder commands
- Positioning of 100 points done from memory
- Position and speed control
- Linear interpolation
- Interrupt feeding function
- Origin search, S-curves, Backlash compensation, Teaching and other common functions are available
- CX Position Support software for easy data set-up



▶ Feeders

Feeder applications can be easily solved using the feeding function, the axis can be moved a specified amount after the interruption signal. S-curve acceleration/ deceleration improves feeding precision while reducing slipping.

#### Assembly systems

4

A list of interpolated or individual moves can be executed directly from the unit memory, up to 100 points per axis can be stored in the positioning unit. Direct operation and forced interrupt operation can be easily programmed in the PLC.



A high-precision positioning system can be constructed to meet a broad range of applications by combining the Position Control Unit with a high-speed, high-precision Omron servo motor and servo driver.

#### Software:

CX- Position provides easy data input, editing, transfer, saving and printing, as well as status monitoring.





## SERVODRIVES DESIGNED WITH ZERO COMPROMISE



Sigma-II Series • When reliability and size matter

The Sigma-II servo series was designed with ZERO compromise on quality, reliability or performance. The motors come in an IP67 housing, making them suitable for use in the most demanding environments. The servo amplifiers are ultra-compact with pulse and analogue inputs as standard, plus an auto-tuning function that ensures setup time is minimised.

Plug-on option cards offer enhanced functionality, including Point-To-Point indexing and master/slave synchronisation, plus fieldbus connectivity including Mechatrolink and sercos. The Sigma series power range spans from 30W up to 55kW in speeds up to 6000rpm.

- Features Sigma-II
- Output range from 30W to 55kW
- Rated motor speeds from 1000 rpm to 6000rpm
- Motor protection class IP67
- Peak torque 300% of nominal
- Analogue control for speed and torque
- Pulse train control for positioning
- Encoder resolution up to 17 bits
- Incremental and Absolute encoder
- On-line auto-tuning with 10 levels of rigidity
- 2% torque precision
- Hardware registration Input
- Automatic motor recognition
- Optional Units for system openness
- Easy to connect with pre-assembled cables
- Configuration and commissioning via SigmaWin tool
- Easy design using the Motor selection tool

Motor Selection Software With the sizing software package you can design your machine and the

SigmaWin Software Tool

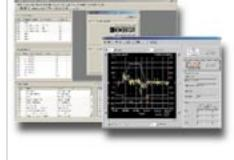
In addition to easy configuration and parameter setting of the servo,

oscilloscope, for fast commissioning.

SigmaWin provides advanced monitoring features, like the

you can design your machine and the software will size your required Sigma-II Series servo motor.







#### Printing tiles using a rotary print process

The machine uses printing techniques to print patterns onto ceramic tiles. The procedure must be very accurate, as the tile has to go through the same process four times, one for each of the primary colours plus black. This is solved using the Sigma-II Series servo system because its dynamic performance and control features meet all the application requirements.

#### Openness and flexibility

The Sigma-II Series drive is compatible with any system in the world via the Dual-Port RAM interface.

The following option units are available:

- R88A-MCW151(DRT)-E Servo Based Advanced Motion Control Unit. DeviceNet connectivity is available.
- JUSP-NS300 DeviceNet Option Unit with positioning functionality.
- JUSP-NS500 Profibus Option Unit with positioning functionality.
- JUSP-NS600 Indexer Unit. Versatile point-to-point positioning.
- JUSP-NS115 Interface Unit for Mechatrolink II. Multi-axes wireless solution.



### **SERVO CAPABILITY WITH STEPPER SIMPLICITY**

SmartStep • Smart alternative to stepper motors



SmartStep is designed and engineered to provide you with an easy way to migrate from steppers to servos in minutes. It accepts pulse train input, can be configured quickly via simple dip switches and has an on-line auto-tuning function. Thus the SmartStep offers all the simplicity and cost-effectiveness of a stepper with the added advantages of the servo drive capability. As such, continuous torque over nominal speed, 300% peak torque, 4500 rpm peak speed and a 1000:1 speed range are all available from the SmartStep, giving the user true servo performance. The SmartStep is available in sizes from 30 to 750W. For applications like labelling stations, pick & place, indexing and transfer stations the Smart-step, coupled with the CJ1W-NC range, provide an extremely cost effective solution. Pre-wired cables and ready-made programming libraries ensure installation and commissioning time is reduced to a minimum.

- Output range from 30 W to 750 W
- Rated Motor speed of 3000 rpm, peak 4500 rpm
- Peak torque 300% of nominal
- Control via pulse train (speed and position)
- Position Resolution of 8000 steps per revolution
- On-line auto-tuning with 10 levels of rigidity
- Dynamic brake setting
- Simple start-up possible with DIP switches
- Diagnostic code display
- Easy to connect with pre-assembled cables
- Oscilloscope available via SigmaWin tool
- Easy design using the Motor selection tool

torque (Nm) 1.0 SmartStep: instantaneous peak torque 0.8 0.6 0.4 SmartStep: rated torque Stepping Motor: 0.2 torque characteristics 0.0 1000 3000

Smart alternative to stepper motors

Torque performance comparison for a 100W motor.



2000

4000 speed (r/min)

#### Easy to set up

Dip switches on the front panel enable you to program all basic parameter settings, including auto-tuning. The SigmaWin (Wmon) tool software can be used, providing advanced features such as the oscilloscope.






SmartStep in labelling machines 

> This labelling machine sticks self-adhesive labels to objects, like boxes or bottles that pass through the machine on a conveyor belt. It is solved using a Smartstep to perform a fast, precise and repetitive move of the labeller axis in order to stick all the labels at the right place.

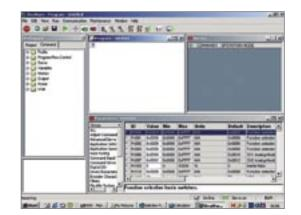
Servo motors for the output range from 0.03 to 0.75 kW. 4

### **EXTRA FLEXIBILITY AND EASY CONNECTIVITY**



If your application demands the highest positional accuracy combined with the shortest cycle times, the most compact size and an ability to connect to a Profibus network then look no further than XtraDrive. As a result of the revolutionary algorithms residing within the drive, XtraDrive offers the tightest control, providing near zero settling time, beneficial in a host of applications such as Point-to-Point control. Furthermore, the Xtradrive has a simple Auto-tune function, so no expert tuning knowledge is required. As standard in the Xtradrive unit is a controller capable of Point-to-Point, e-cam and master-slave motion control. Virtually any servo motor, including linear versions, can connect to Xtradrive, plus a further version includes Profibus DP connectivity that can be easily configured in a Siemens Step 7 environment. The range is available in power ratings from 30W to 5kW.

- Features XtraDrive
- Patented non-linear technique for tight position control
- Very low tracking error with no overshoot and zero settling time
- Patented PWM enables highest torque bandwidth
- Integrated positioner with various programmable motion profile modes and intelligent control
- Embedded PROFIBUS available
- Ideal for controlling Omron-Yaskawa linear motors
- 1.5 Axis (Master-Slave with automatic offset correction)
- Oscillation Cancelling Algorithm (OCA)



### Xtraware Software

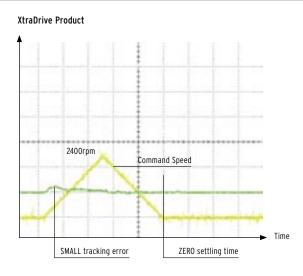
Xtraware is an advanced software tool for setup, optimal tuning and user programming of the XtraDrive.



NCT

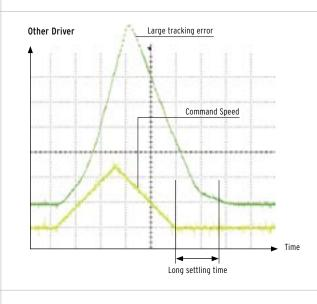
Non-linear control, adaptive feed-forward algorithm and digital processing of encoder pulses, provide both small tracking error and zero settling time.

- Increased throughput
- Reduced influence of external perturbations



Small tracking error, zero settling time.

XtraDrive-DP provides all the benefits of XtraDrive family while running on PROFIBUS network.



▲ Large tracking error, long settling time.

### WHEN SPEED MATTERS, LINEAR IS THE ANSWER

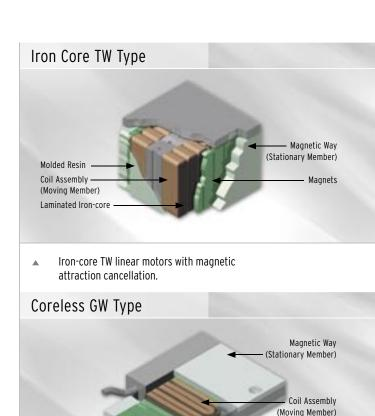
Sigma LM • Making the difference

### Driven by ever-increasing

demands for higher speed, higher precision, plus quieter and cleaner operations, many industry sectors such as semiconductors, electronic assembly, medical and packaging are increasingly turning to linear motor technology. They offer unchallenged performance in terms of force thrust and speed. As well as the performance advantages, the Omron-Yaskawa linear drive ranges, thanks to their simplicity and reliability, are now gaining even wider acceptance in the printing, textile, machine tools and plastics sectors.

We offer as standard the iron core FW series with speeds up to 5.0 m/s and force from 86 to 2400N. On request we can supply the coreless GW type or core-type TW with magnetic attraction cancellation (MAC). The latter is a unique design offering ultra-compact size, high thrust and minimum load on bearings factor.

- $\bullet$  Can reach speeds up to 5 metres per second with a resolution of 0.078  $\mu m$
- Coreless and Iron core types available
- Direct control of the motors using XtraDrive and Sigma-II drives
- Improved machine performance
- Ease of operation & high reliability
- Designed for high force density in compact packages
- Exhibit exceptional Force Linearity even near the peak force regions
- Extremely energy efficient. Due to its optimised magnetic circuitry design and high-density windings



17

 The coil assembly of the FW linear motors are composed of laminated iron-core and pre-wound coil bobbins inserted into the slots located on the laminated iron-cores. The entire coil unit, after the precision assembly process, is permanently encapsulated in a thermally conductive resin body to give structural rigidity.

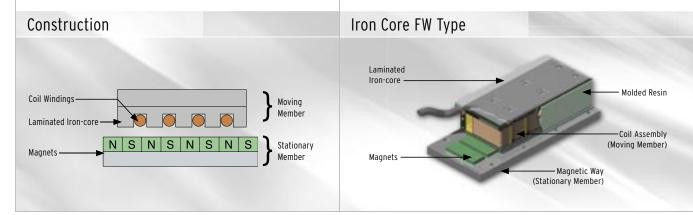
The magnetic way of the FW is made from a row of rare-earth magnets accurately placed on one side of the nickelized steel carrier plate.

Stainless-steel magnet covers against minor accidental damages protect the magnets on the FW magnetic ways.

 Coreless GW linear motors construction results in zero-attraction force and zero-cogging.

Magnets

 Magnetic attraction force between the moving and the stationary parts can be used to increase the rigidity of the system by pre-loading the linear motor bearings.



### SMALL, SIMPLE AND SMART



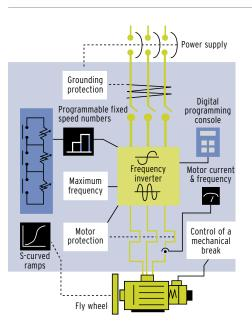
Simplicity and cost effectiveness are the key design features for the J7. Using Volts/Frequency control with on-line torque compensation the drive provides 100% torque down to 1.5Hz. The J7 has a built-in speed setting potentiometer, 4 configurable inputs, one configurable relay output as well as a multi-function analogue output.

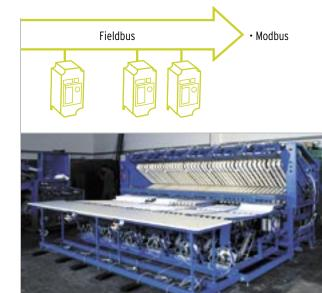
The J7 can drive motor sizes from 0.1 to 4kW. By adding an interface card it can be configured via a PC with Sysdrive configurator, a package allowing off-line parameter set-up, ideal for setting multiple drives. On request the J7 can communicate with popular fieldbuses.



- Power range 0.1-4kW
- V/f control
- Compact size
- Frequency setting signal 0-10V /4-20mA
- 150% overload / 60sec.
- 100% torque at 1.5Hz
- Overload detection
- Motor thermal protection
- Freely configurable V/f curve
- DC injection braking
- 8 configurable fixed frequencies
- 4 programmable digital inputs
- 1 programmable relay output
- 1 programmable analogue output
- Optional RS232/485
- PC configuration tool Sysdrive Configurator

Block diagram for frequency inverter J7.






 6-track folding machine for large laundry facilities: frequency inverter J7 allows variable speeds on the different track.



Inverter J7 controls the speed and positioning of a car wash station.

T



### **SENSORLESS FLUX VECTOR IN A POCKET SIZED INVERTER**

### 3G3MV • Designed for your needs

#### The 3G3MV series

For such a small sized drive, the 3G3MV offers all the functionality you'll need. Sensorless vector control ensures 100% torque down to 0.5 Hz, full motor protection is standard, and interfaces to the popular fieldbuses are available. In addition, a PLC option unit turns the 3G3MV into the most complete and versatile drive on the market today.

The 3G3MV accepts analogue and pulse input, hence simplifying the interface for simple positioning control. The 3G3MV range includes sizes from 0.1 to 7.5kW with built-in dynamic brake.

#### The PCD / PLC option

Based on established Omron PLC technology, the PCD option offers all the advantages of an Omron PLC for the 3G3MV inverter. It comes as standard with a high speed counter, Real Time Clock, 4kWord memory and 10 I/O, and is programmed with CX Programmer.

PLC Option • Intelligence into the inverter

This ultra-compact configuration is ideal for applications where compact system size and quick development are essential such as automatic door control, small scale hoists, indexing tables, modular conveyor systems, etc.

RUN

efore installing or capacitor disch power supply (E requirements supply neutral for ENT – electric vant d'installer, te apres d'étacher oux exgences d'étacher o

REAL CETE



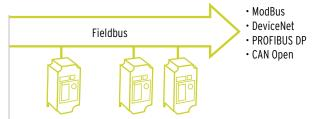
- Power range 0.1-7.5 kW
- Sensorless vector controlled inverter
- Compact size

Features 3G3MV

- Frequency setting signal 0-10V/4 -20mA
- 150% overload/60 sec
- 100% torque at 0.5 Hz
- Customised application firmwares
- Overload detection
- Pulse input for speed reference
- Programmable second analogue input integrated PID controller
- 16 programmable fixed frequencies
- DC injection braking
- Built-in operator/copy unit
- PC configuration tool Sysdrive Configurator

#### • Fully featured Omron PLC embedded into the inverter

- Direct connection to MV Inverter via Dual Port Ram
- Complete control of inverter parameters
- Encoder Input, Interrupt inputs and Pulse outputs
- Real time clock and calendar available
- Control of inverter hardware (analog input, digital I/O)
- Mechatronics functions (Counter, PID, filter, etc.)
- Single point programming
- Programmed using the standard Omron PLC software
- RS-422/485 serial port available





#### Pump sequencer

The MV inverter and the PLC option unit provide a continuous closed loop control of the first pump, plus ON/OFF control on the others.



Powder coating system

The 3G3MV frequency inverter is connected to the PLC via the ModBus field bus. In this way, various conveyor circuits can be monitored and synchronised.

### **DRIVE YOUR ENERGY COST DOWN**

Varispeed

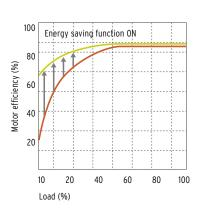
### Varispeed E7 • Designed for pumps and fans

The E7 series is designed to be the ultimate inverter for driving your energy cost down. An energy saving algorithm, an IP54 housing, a PID loop and a 12 pulse converter are part of the E7 standard features. The energy saving algorithm allows up to 20% energy saving against conventional Volts/ Frequency control through near perfect auto-adaptive control of motor flux and load.

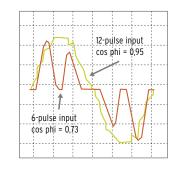
The 12 pulse converter is available on units from the 22 kW model and above, significantly reducing harmonic distortion, hence eliminating the need for external AC reactors in most applications. The E7 is available in sizes from 0.4 up to 300 kW as standard and up to 800 kW on request.

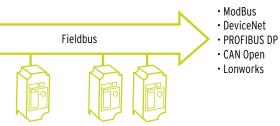


- Power range 0.4-300kW
- V/f controlled frequency inverter
- Frequency setting signal 0-10V/4-20mA
- Silent operation
- Energy saving function
- Integrated PID controller with sleep function
- Programmable second analogue input
- 12 pulse operation (22kW and above)
- Built-in DC reactor (22kW and above)
- DC injection braking
- Rotating motor pick up
- Customised application firmwares
- PC configuration tool Sysdrive Configurator
- PLC Option Unit. Same unit used with Varispeed F7
- IP54 Enclosure available



▲ ▼ Energy-saving function and improved power factor lower energy costs.







### **TOWARDS SERVO PERFORMANCE FROM AC MOTORS**

Varispeed F7 · A new generation of flux vector drives

### PLC Option • Intelligence into the inverter

Building on the phenomenal success of the previous 3G3RV model, Omron-Yaskawa have improved upon the flexibility and functionality to produce a drive for today's market. Examples include a non-rotating auto-tune function, a comprehensive LCD display, customisable software (CASE) and a host of features that make the F7 one of the easiest and most versatile flux vector drives.

Option cards are available to connect to Mechatrolink, Profibus, DeviceNet and CAN networks. The F7, as with the V7, can host a true PLC option board. The power range of the F7 is from 0.4 up to 300 kW as standard and up to 800 kW on request. The F7 is ideal for all heavy duty, high precision torque and speed control applications.

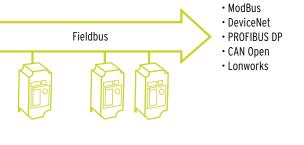
### The PCD / PLC option

Based on established Omron PLC hardware technology, the PCD option offers all of the features of the V7 option, and in addition provides the possibility to have DeviceNet slave connectivity and CompoBus-S master capability. This means that the F7 can sit within the Omron automation platform, and have expandable I/O through CompoBus-S I/O units. This configuration is ideal for hoists, cranes and palletiser systems.

Variapeed

- Features F7
- Power range 0.4-300kW
- Open and Closed loop flux vector control
- Silent operation
- 200% starting torque
- Rotating and Non-Rotating auto-tuning modes
- Customised application firmware
- Intelligent dynamic braking
- Integrated PID controller with sleep function
- Pulse input and output, for speed reference
- 12 pulse operation (22 kW and above)
- Inbuilt DC reactor (22 kW and above)
- Position synchronisation via optional card
- PC configuration tool Sysdrive Configurator
- Fully featured Omron PLC embedded into the inverter
- PLC Board directly connected in to the Inverter
- Complete control of inverter parameters
- Encoder Input, Interrupt inputs and Pulse outputs
- Real time clock and calendar
- Control of inverter hardware (analog input, digital I/O)
- Mechatronics functions (Counter, PID, filter, etc.)
- Single point programming
- Programmed using the standard Omron PLC software
- RS-232 serial port
- RS-422/485 serial port
- CompoBus/S master capability
- DeviceNet available
- Auto-tuning at zero speed and excellent low-speed torque characteristics ensure easy start-up and optimal running behaviour.

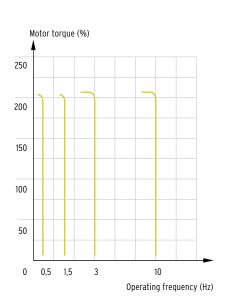






 High starting torque and stable torque performance even at low speeds are particularly important in mixer and extruder applications.

Over 200% torque even at low speeds.



### STOP THE SEARCH, ENJOY THE RIDE

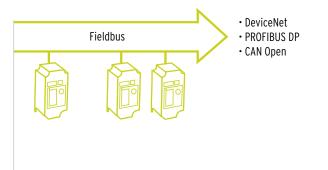
Varispeed

Varispeed L7 · Made to drive lifts

The Varispeed L7 is based on years of experience in inverter design, and uses the latest proven technology to provide reliability and safety. Furthermore, lift-specific features have been developed in response to market needs.

These standard features include direct control of motor brake and motor contactor, short floor operation, door opening control and hardware base block. In addition, both open loop and closed loop vector control is available in the Varispeed L7, providing the optimum speed regulation to suit the application. Ease of use has been considered from the outset. An LCD operator is available to provide plain text set-up and monitoring of the inverter, while a non-rotating auto-tuning function ensures the inverter can obtain all of the required motor information without the need to decouple the motor from the gearbox. Option cards are available to integrate the L7 series into communication networks such as CANopen, DeviceNet or Profibus-DP.

- High rated output current
- Direct control of motor brake and contactor
- Dedicated Lift sequence
- Emergency evacuation (battery operation)
- Short floor operation
- Door opening control
- Auto-tuning at standstill
- Connectivity to all popular fieldbuses
- PC configuration and commissioning tool
- PLC Option Unit. Same unit used with Varispeed F7



#### High reliability

Omron-Yaskawa's frequency inverters are currently being used in over 100,000 lifts around the world! The L7 ensures 3 million full load starts during its lifetime.





Designed specifically for the lift market, the L7 series ensures that lifts exceed the ride quality and safety demands of the market.

Available in power ratings from 3.7 kW up to 55 kW, the Varispeed L7 offers a cost-effective solution for all your lift requirements.

OMRON EUROPE B.V. Wegalaan 67-69, NL-2132 JD, Hoofddorp, The Netherlands. Tel: +31 (0) 23 568 13 00 Fax: +31 (0) 23 568 13 88 www.europe.omron.com

**Austria** Tel: +43 (0) 1 80 19 00 www.omron.at

**Belgium** Tel: +32 (0) 2 466 24 80 www.omron.be

**Czech Republic** Tel: +420 234 602 602 www.omron.cz

**Denmark** Tel: +45 43 44 00 11 www.omron.dk

**Finland** Tel: +358 (0) 9 549 58 00 www.omron.fi France Tel: +33 (0) 1 56 63 70 00 www.omron.fr

**Germany** Tel: +49 (0) 2173 680 00 www.omron.de

Hungary Tel: +36 (0) 1 399 30 50 www.omron.hu

Italy Tel: +39 02 32 681 www.omron.it

Netherlands Tel: +31 (0) 23 568 11 00 www.omron.nl **Norway** Tel: +47 (0) 22 65 75 00 www.omron.no

**Poland** Tel: +48 (0) 22 645 78 60 www.omron.com.pl

**Portugal** Tel: +351 21 942 94 00 www.omron.pt

Russia Tel: +7 095 745 26 64 www.russia.omron.com

**Spain** Tel: +34 913 777 900 www.omron.es **Sweden** Tel: +46 (0) 8 632 35 00 www.omron.se

**Switzerland** Tel: +41 (0) 41 748 13 13 www.omron.ch

**Turkey** Tel: +90 (0) 216 474 00 40 www.omron.com.tr

United Kingdom Tel: +44 (0) 870 752 08 61 www.omron.co.uk Although we strive for perfection, Ornora Europe Bi andfor its subsidiary and affiliated companies do not warrant or make any representations responding the concretives so completeness of the information described in this documen We reseave the forging nomes any changes at any time without prior notice.

PGB28\_Drives\_EN\_INT02\_0904

For the Middle East, Africa and other countries in Eastern Europe, Tel: +31 (0) 23 568 13 00 www.europe.omron.com

Authorised Distributor:

#### Automation and Drives

- Programmable logic controllers Networking
- Human-machine interfaces Inverter drives Motion control

#### Industrial Components

- Electromechanical relays Timers Counters Sockets
- Programmable relays Low voltage switch gear Power supplies
- Temperature & process controllers Solid-state relays
- Panel indicators 
   Level controllers 
   Industrial switches 
   Pushbutton switches

#### Sensing and Safety

- Photoelectric sensors Proximity sensors Rotary encoders
- Vision systems 
   RFID systems 
   Safety switches
- Safety relays Safety sensors

